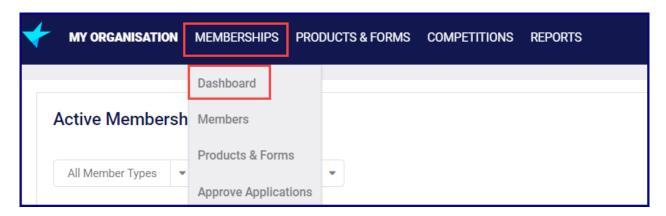


Active Membership Summary

Last Modified on 07/10/2019 12:01 pm AEDT

You can view the Dashboard from My Organisation, Memberships or Competitions.

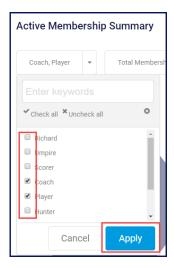
Hover over the heading and select Dashboard from the list.



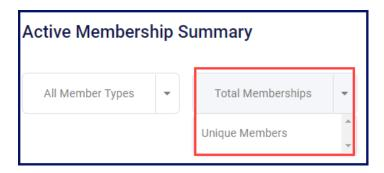
The Active Membership Summary show 3 graphs: Member Type, Gender and Age Group. The graphs show information about active members only.



You can filter the information by member type. Select one or more member types from the drop down list. Click **Apply**.



You can also filter my total memberships or unique members. This means if a member belongs to 2 clubs, you can see both in the total memberships but only 1 member in the unique members.



NOTE: When you select Unique Members, the first graph (Member Type) will not display.

Related Articles