

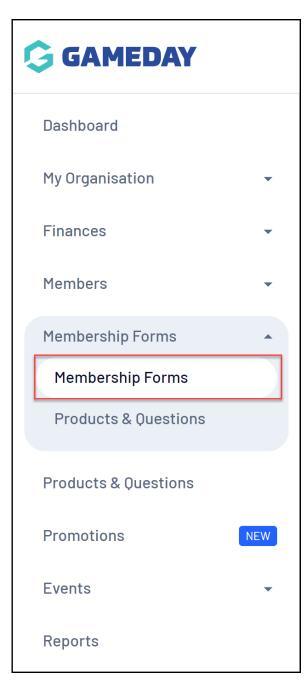
How do I make a Membership Form active?

Last Modified on 30/11/2023 11:19 am AEDT

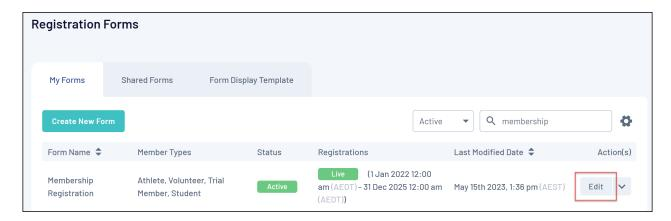
After creating a Membership Form through GameDay, you can control the status of the form to determine whether users can access it, or you can automate the activation of your form using a custom date range.

To activate a Membership Form:

1. In the left-hand menu, click **MEMBERSHIP FORMS**



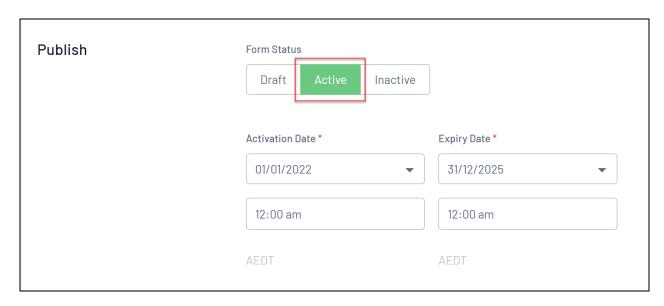
2. Find the applicable Membership Form and click **EDIT**.



3. Select the **TEST & PUBLISH** tab.



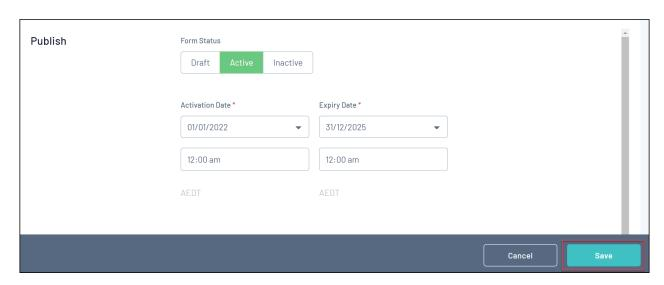
4. In the Form Status field, click ACTIVE.



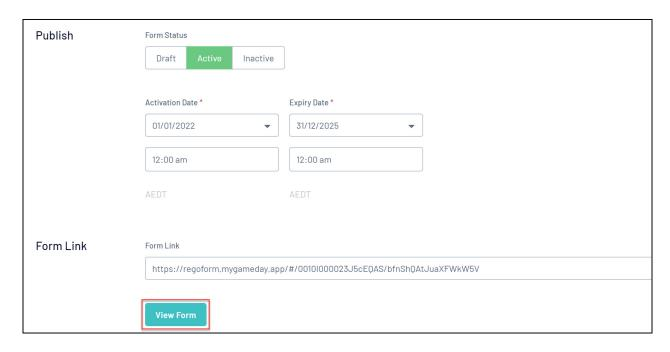
4. Set the **ACTIVATION DATE** and **EXPIRY DATE** of the form.

Publish	Form Status Draft Active Inac	ctive
	Activation Date * 01/01/2022	Expiry Date * ▼ 31/12/2025 ▼
	12:00 am	12:00 am
	AEDT	AEDT

5. Click **SAVE**.



After activating and saving the form, you will then be able to access and distribute the form using the **VIEW FORM** button.



Related Articles