

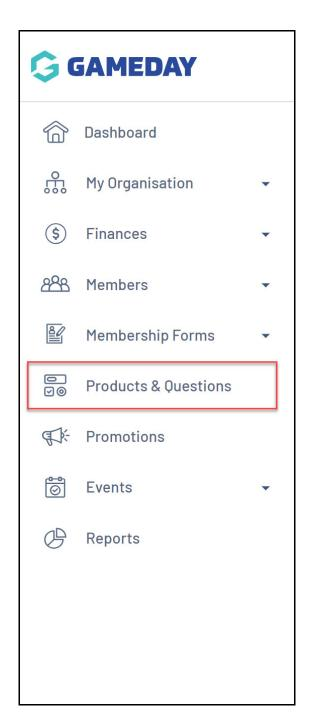
How do I set up a conditional product?

Last Modified on 11/01/2024 11:01 am AEDT

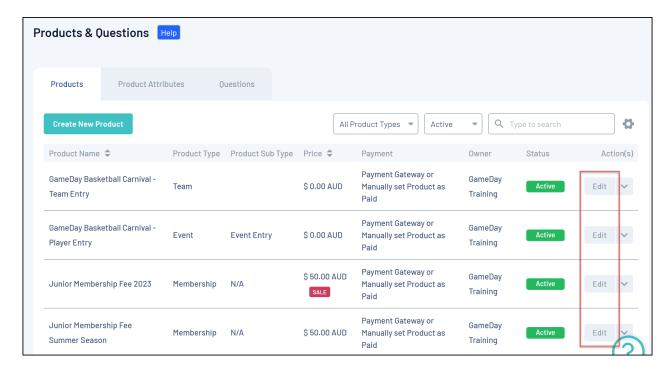
GameDay's Conditional Products functionality allows administrators to set their products and fees as being conditional upon another product. This means that in order for a certain product to show, registrants must already have a record of purchasing or holding a previous product.

To apply a conditional product rule to a product:

1. In the left-hand menu, click **PRODUCTS & QUESTIONS**



2. **EDIT** the relevant product



3. Click the **DISPLAY RULES** tab



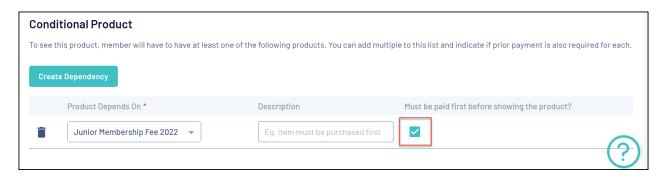
4. Under the Conditional Products section, click CREATE DEPENDENCY



5. To add an existing product as a dependency for this product select it in the **PRODUCT DEPENDS ON** field



6. Determine whether the dependency product must have been paid by members in order to be eligible for the new product



7. Click **SAVE**

The product you applied this dependency to will now only show if your registrants have purchased the previous conditional product

Related Articles