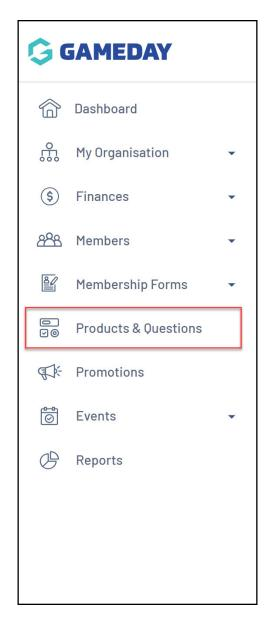


How do I edit a product?

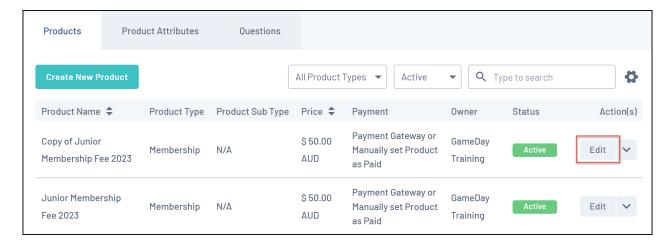
Last Modified on 07/12/2023 10:10 am AEDT

Once you have created a product, you can edit its details at any time, following the process below:

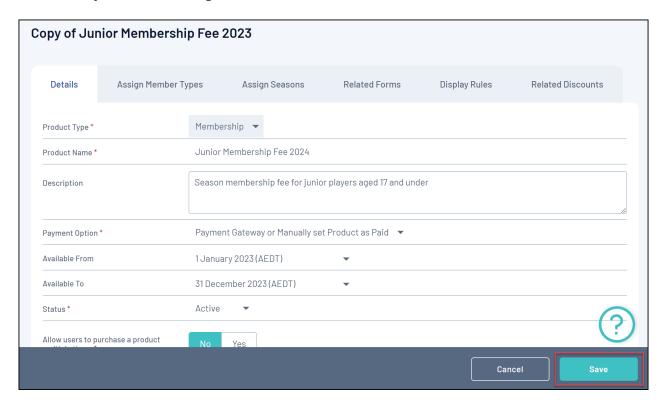
1. In the left-hand menu, click **PRODUCTS & QUESTIONS**



2. Find the relevant Product, then click EDIT



3. Make any relevant changes, then click **SAVE**



Note: You can also update a Product when editing a Membership Form or Event through the **PRODUCTS** tab.

Related Articles